FIXED INSTALLATIONS FOR OIL DISTRIBUTION



Art. 023-1945-000

Complete installation for 2 drums of 180-220 I

Composed by:

Art.020-1195-000 n.2 Air-operated oil pumps ratio=3:1 30 I/min

Art.023-1930-000 n.1 Tank of dump complete with supporting structure

Art.070-1206-410 n.2 Hose reels with 1SC 1/2" hose 10,0 m length

Art.906-0424-015 n.2 1SC 1/2"hose F-F 1,5 m length

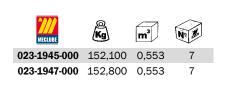
Art.024-1233-C00 n.2 Oil digital dispensing nozzle

Art. 023-1947-000

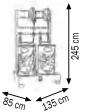
Complete installation for 2 drums of 180-220 I

Composed like Art.023-1945-000 but with:

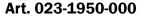
Art.020-1205-000 n.2 Air-operated oil pumps ratio=5:1 28 l/min











Complete installation for 2 drums of 180-220 I

Composed by:

Art.020-1188-000 n.2 Air-operated oil pumps ratio=3:1 30 l/min

Art.023-1930-000 n.1 Tank of dump complete with supporting structure

Art.074-4506-410 n.2 Closed hose reel with 1SC 1/2" hose 10,0 m length

Art.025-1265-000 n.2 Wall fixing brackets

Art.025-1268-094 n.2 Shanks Ø 42 mm 940 mm length

Art.025-1262-000 n.2 Drums connection Ø 42 mm

Art.910-0700-020 n.2 Flexible hoses Ø 1" 2,0 m length

Art.906-0434-008 n.2 1SC 1/2" hose F-F 90° 0,8 m length

Art.024-1233-C00 n.2 Oil digital dispensing nozzles

023-1945-000

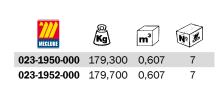
023-1950-000

Art. 023-1952-000

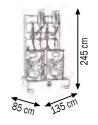
Complete installation for 2 drums of 180-220 I

Composed like Art.023-1950-000 but with:

Art.020-1198-000 n.2 Air-operated oil pumps ratio=5:1 28 l/min







Fixed and complete positions that offer an independent working station. They allow an optimal placing in every working environment (factories and repair shops) allowing to operate in a clean and safe way and without wasting of lubricant oils for different uses.